
Getting Connected

Information Technology Services (ITS)

Scott Whitney
Technology Support Technician



Important Technology Websites

<u>http://its.strose.edu</u> – Information Technology Services

http://blackboard.strose.edu - Blackboard LMS


http://canvas.strose.edu - Canvas LMS

http://pwdreset.strose.edu - Password Reset

http://mymail.strose.edu - Saint Rose Email

http://bannerweb.strose.edu - Banner Web ("Secure Site")

http://office365.strose.edu - Microsoft Office 365 download (free)




Login Information

mymail.strose.edu

Username: last name + first initial + last 3 of student ID Michael Stratton, 723456807 strattonm807 Password: MMDDYY May 7, 1971 = 050771 (change it!)


bannerweb.strose.edu

User ID: 9-digit identification number (ID card) PIN: MMDDYY




Connecting to the Network

- Network Registration Strose network
 - Computer, tablet and phone
 - Game console, Roku, Echo
 - How to find your MAC address
 - Limitations of Strose-Guest network
 - Temporary access
 - Restricted access




At the Help Desk!

- Assist with wired and wireless network registration
- Audio/Visual equipment rentals
- Password Resets
- Maintenance of lab and classroom computers
- We do not repair student devices.



Printing on Campus


- Print from any lab or classroom computer
- Retrieve from any printer with your ID card
- Begin each year with a print allowance on your account
 - This allowance can be added to
- Usherwood supports printing issues
- Wireless printers are not supported on campus



Finding Your Courses

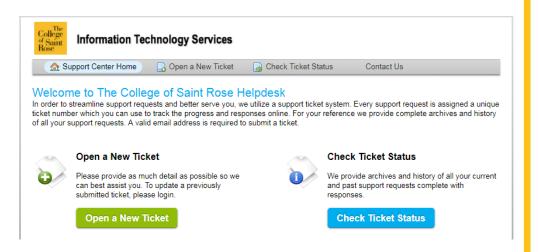
- Blackboard vs Canvas
 - Both systems will use your email username and password as their login
 - There may be a Demo Course in each system

- Ask your instructor which system they are using
- All courses will have switched to canvas in spring 2019




Reporting Issues to the Help Desk

Visit helpdesk.strose.edu




- Email us at helpdesk@strose.edu
- There are shortcuts on the desktop of every public computer



Secure your devices

- Maintain an updated Antivirus solution on your computer
- Never share your password
- Avoid clicking links or opening attachments within email messages you were not expecting to receive



Signing In and Setting Up

- http://strose.blackboard.com Blackboard LMS
- http://canvas.strose.edu Canvas LMS
- http://mymail.strose.edu Saint Rose Email
- http://bannerweb.strose.edu Banner Web ("Secure Site")
- http://www.strose.edu/gradcourses Graduate course schedule

